KING EVO

FOR SWING GATES





(F

 KING EVO operators are available in various versions, for easy and functional use anywhere, from detached dwellings or apartment blocks to large company premises.

· It is made and designed to operate silently

and to provide long-term durability. The mechanics, with components lubricated using special synthetic grease, with the Ø20mm large 4-thread endless screw with a **double helical gear**, **impact**- **proof**, have been designed to guarantee maximum silence, strength and reliability. Thanks to these special characteristics, KING EVO units can even be fitted on gates of big size.

- KING EVO 24V, with the optional buffer batteries, means that black-outs will pass totally unnoticed. It is possible to do up to 40 cycles during the black out period. KING EVO 24V can also work without batteries. Thanks to its oversized mechanics and its 24 V motor, it is ideal for using on gates that undergo heavy duty usage (opening/closing frequently) such as apartment buildings.
- All the versions come with a mechanical limit switch for opening supplied as standard.

## FOR SWING GATES WITH EACH LEAF UP TO 4 m LONG AND WEIGHING UP TO 400 kg

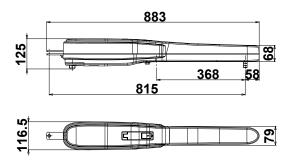
AA14050	KING EVO
AA14060	KING EVO IGE with temperature sensor
AA14090	KING EVO 24V with 24V motor for intensive use

AD14050B	KIT KING EVO
AD14060B	KIT KING EVO IGE
AD14090	KIT KING EVO 24V with T2 24V-CRX (with adjustable impact sensor)

In case the leaf is longer than 2,5 meters an electric lock must be fitted to ensure efficient closing.

ICE is suitable to work at temperatures as low as -30°C only if it is connected to the B2 control panel. Only a single KING EVO ICE is necessary for every pair of motors installed.

GAR0026	Warranty extension 4 years for KING EVO
GAR0027	Warranty extension 7 years for KING EVO



TECHNICAL DATA		KING EVO	KING EVO ICE	KING EVO 24V	
Max. leaf lenght	m	4			
Max. leaf weight	kg	400			
Max. stroke	mm		368*		
Average opening time 90°	S	20÷	÷25	16÷21	
Max thrust	Ν	2570		1150	
Power supply	V	230		24	
Power absorbed	Α	1,13		2,8	
Actuator weight	kg	12,5		11,5	
Protection grade	IP	44			
Operating temperature	°C	-10 ÷ +55	-30 ÷ +55	-10 ÷ +55	
Daily cycles suggested		150			
Service	%	60		90	
Nr of consecutive cycles guar.		30/19s		150/16s	

Dimensions in mm



\* With incorporated mechanical stopper for opening phase. If the mechanical stopper is used during closing (optional - code ACG8088), the maximum travel is reduced by 40 mm.





**NEW** 

**NEW** 

# **NEW**



### ABB2070 B2 24V-CRX pc board (for 1 or 2 KING EVO 24V) with adjustable impact sensor and radio receiver 433MHz. With box IP55. See pages 135 and 145





### ACG4773 BATTERIES CHARGER

pc board (for 1 or 2 KING EVO)

with thrust regulator and radio

See pages 135 and 145

receiver 433MHz. With box IP55.

ABB2050 B2-CRX

for B2 24V - It manages 2 batteries ACG9515 (or up to 12 Ah each) and can be connected to STECA SOLSUM 10.10F solar charge controller with 1 solar panel of 24V 100 W (or 2 by 12V 50 W connected in series)



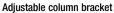
ACG9515 BATTERY 2,2Ah 12V (order 2 pieces for each ACG4773)



### ACG4810 STOPPER mechanical stopper for closing position (to be used when ground stopper not available)

### ACG8093 COVER WITH REVOLVING CABLE GLAND DEVICE IP54 for Ø20 flexible conduits for electric cable (KING EV0 standard has cover with cable gland)





standard with the operator



Leaf bracket

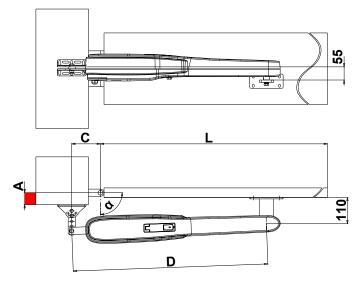


standard with the operator



KING EVO / KING - Leaf bracket adapter

standard with the operator



Compatible with CAME ATI 3000 and AXO 3000/4000 brackets (with standard ATI/AXI/ AXO CAME adapter)

Compatible with column bracket of CAME AXI 2000 and 2500 (use KING EVO leaf bracket)

Compatible with column bracket of NICE TOONA 4 (use KING EVO leaf bracket)



ATI/AXI/AXO CAME Column bracket Adapter

standard with the operator

A max	α max	С	D	T max sec
0÷20	110°	110° 105° 100°	815	24
20÷40				26
40÷60				27
60÷100	105°			29
100÷120				30
120÷140	100°			31

Data about KING EVO installation with 1 mechanical stopper  $T=\mbox{Opening time detected with active slow down}$ 



KIT KING EVO See page 106

# KING EVO L CE

IRREVERSIBLE OPERATOR FOR SWING GATES





- KING EVO L operators are available in various versions, for easy and functional use anywhere, from detached dwellings or apartment blocks to large company premises.
- It is made and designed to operate silently and to provide long-term durability.

The mechanics, with components lubricated using special synthetic grease, with the 20mm large 4-thread endless screw with a **double helical gear**, **impactproof**, have been designed to guarantee maximum silence, strength and reliability. Thanks to these special characteristics, KING  $\ensuremath{\mathsf{EVO}}\xspace$  L units can even be fitted on gates of big size.

- KING EVO L 24V, with the optional buffer batteries, means that black-outs will pass totally unnoticed. It is possible to do up to 40 cycles during the black out period. KING EVO L 24V can also work without batteries. Thanks to its oversized mechanics and its 24 V motor, it is ideal for using on gates that undergo heavy duty usage (opening/closing frequently) such as apartment buildings.
- All the versions come with a mechanical limit switch for opening supplied as standard.

# FOR SWING GATES WITH EACH LEAF UP TO 5 m LONG AND WEIGHING UP TO 500 kg

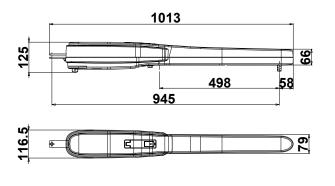
AA14070	KING EVO L
AA14075	KING EVO L ICE with temperature sensor
AA14092	KING EVO L 24V for intensive use

In case the leaf is longer than 2,5 meters an electric lock must be fitted to ensure efficient closing.

36 x 🔇

ICE is suitable to work at temperatures as low as -30°C only if it is connected to the B2 control panel. Only a single KING EVO L ICE is necessary for every pair of motors installed.

GAR0028	Warranty extension 4 years for KING EVO L
GAR0029	Warranty extension 7 years for KING EVO L



TECHNICAL DATA		KING EVO L	KING EVO L IGE	KING EVO L 24V	
Max. leaf lenght	m	5			
Max. leaf weight	kg	500			
Max. stroke	mm		498*		
Average opening time 90°	S	26÷	÷33	24÷29	
Max thrust	Ν	2570		1150	
Power supply	٧	230		24	
Power absorbed	А	1,13		2,8	
Actuator weight	kg	13,3		12,3	
Protection grade	IP	44			
Operating temperature	°C	-10 ÷ +55	-30 ÷ +55	-10 ÷ +55	
Daily cycles suggested		150			
Service %		60		90	
Nr of consecutive cycles guar.		20/26s		100/24s	

Dimensions in mm

\* With incorporated mechanical stopper for opening phase. If the mechanical stopper is used during closing (optional - code ACG8088), the maximum travel is reduced by 40 mm.







**NEW** 

**NEW** 

# **NEW**



# ABB2070 B2 24V-CRX

pc board (for 1 or 2 KING EVO L 24V) with adjustable impact sensor and radio receiver 433MHz. With box IP55. See pages 135 and 145



pc board (for 1 or 2 KING EVO L)

receiver 433MHz. With box IP55.

with thrust regulator and radio

See pages 135 and 145

ABB2050 B2-CRX

ACG4773 BATTERIES CHARGER for B2 24V - It manages 2 batteries ACG9515 (or up to 12 Ah each) and can be connected to STECA SOLSUM 10.10F solar charge controller with 1 solar panel of 24V 100 W (or 2 by 12V 50 W connected in series)



ACG9515 BATTERY 2,2Ah 12V (order 2 pieces for each ACG4773)



ACG8093 COVER WITH REVOLVING CABLE GLAND DEVICE IP54 for Ø20 flexible conduits for electric cable (KING EVO L standard has cover with cable gland)



### ACG4810 STOPPER mechanical stopper for closing

position (to be used when ground stopper not available)





standard with the operator

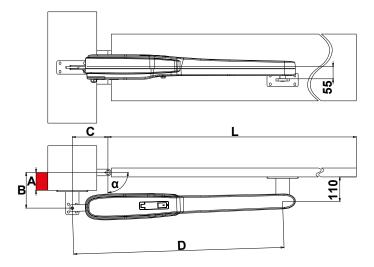


Leaf bracket



KING EVO L / KING L - Leaf bracket adapter

standard with the operator



Compatible with CAME ATI 5000 brackets (with standard ATI/AXI/AXO CAME adapter) Compatible with column bracket of NICE TOONA 5 (use KING EVO L leaf bracket)



ATI/AXI/AXO CAME Column bracket Adapter

standard with the operator

standard with the operator

A max	О. max	В	C	D	T max sec			
0÷100	115°	170	160					33
100÷140	110°	200		945	35			
140÷180	105°	250			38			

Data about KING EVO L installation with 1 mechanical stopper T = Opening time detected with active slow down